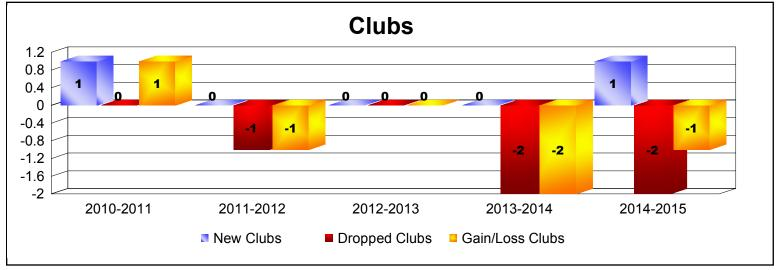
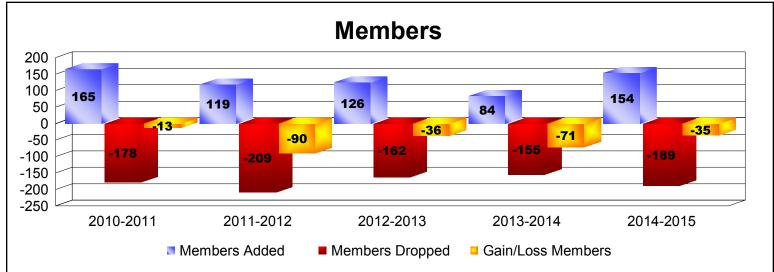
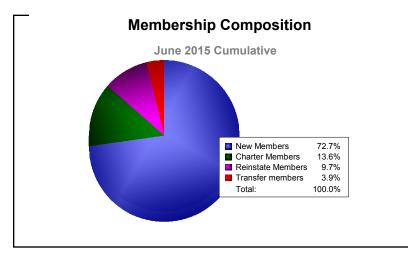
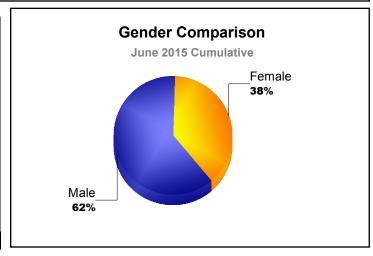
District 36 R As of June 2015 Cumulative

| Year | New Clubs | Dropped Clubs | Gain/ Loss Clubs | New Members | Charter Members | Reinstate Members | Transfer Members | Total Member Added | Total Members Dropped | Gain/ Loss Members |
|-----------|--------------|------------------|------------------------|----------------|--------------------|----------------------|---------------------|--------------------------|-----------------------------|--------------------------|
| 2010-2011 | 1 | 0 | 1 | 116 | 35 | 6 | 8 | 165 | -178 | -13 |
| 2011-2012 | 0 | -1 | -1 | 96 | 2 | 15 | 6 | 119 | -209 | -90 |
| 2012-2013 | 0 | 0 | 0 | 110 | 2 | 7 | 7 | 126 | -162 | -36 |
| 2013-2014 | 0 | -2 | -2 | 71 | 0 | 3 | 10 | 84 | -155 | -71 |
| 2014-2015 | 1 | -2 | -1 | 112 | 21 | 15 | 6 | 154 | -189 | -35 |
| Average | 0 | -1 | -1 | 101 | 12 | 9 | 7 | 130 | -179 | -49 |









MBR0065 Page 1 of 1 7/23/2015 9:12:18AM